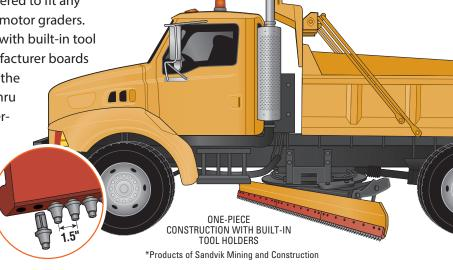
GRAVEL ROAD MAINTENANCE SYSTEMS

System 2500 and System 2000 Blades

The System 2500 has a beveled design that is engineered to fit any underbody plow. The System 2000 is engineered for motor graders. Both are quality built, one-piece board construction with built-in tool holders. This is an advantage over competitive manufacturer boards that have weld-on holders that can break away from the board, requiring replacement. Our steel boards are thru hardened for extended wear. Both have 1–1/2" centerto-center tool spacing, and are available in 3' and 4' lengths. A variety of carbide tipped tools are available for year 'round road maintenance projects.

Contact our road maintenance specialists for demo information and references.

Pricing available on request.



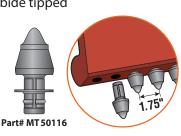
System 2100 Heavy-Duty Grader Blades


The System 2100 is engineered to fit any motor grader plow. It is a quality built, one-piece steel board construction with built-in tool holders that is thru hardened for extended wear. This is an advantage over competitive manufacturer boards that have weld-on holders that can break away from the board, requiring replacement. The board design has 1–3/4" center-to-center spacing for heavy-duty tools, and is available in 3' and 4' lengths. Several carbide tipped tools are available for year 'round road maintenance projects, as well as

Part# MT 10105

Contact our road maintenance specialists for demo information and references. Pricing available on request.

wintertime ice removal.





HEAVY-DUTY REPLACEMENT PARTS FOR COMPETITIVE SYSTEMS

Winter® Equipment now has available replacement tools and holders for competitors' scarifier systems. For availability, contact our road maintenance specialists for detailed information. Pricing available on request.







winterequipment.com **800-294-6837**